5-Methylcytosine (5mC) Rabbit pAb

Catalog No.: A18805 1 Publications



Basic Information

Background

Observed MW

Calculated MW

Category

Primary antibody

Applications

ELISA,DB

Cross-Reactivity

Species independent

Recommended Dilutions

DB 1:500 - 1:2000

Immunogen Information

Gene ID Swiss Prot

Immunogen

5mC

Synonyms

Contact

<u>a</u>	400-999-6126
\bowtie	cn.market@abclonal.com.cn
<u>~</u>	www.abclonal.com.cn


Product Information

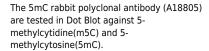
SourceIsotypePurificationRabbitIgGAffinity purification


Storage

Store at -20 $^{\circ}\text{C}.$ Avoid freeze / thaw cycles.

Buffer: PBS with 0.02% sodium azide,50% glycerol,pH7.3.







Dot-blot analysis of all sorts using 5-Methylcytosine (5mC) Rabbit pAb (A18805) Line 1 293F cellls transfected with TET2 Protein
Line 2 Another 293F cellls transfected with TET2 Protein
Line 3 293F cellls transfected with GFP-3 Protein

Line 4□DNMT1 knockout (KO) 293F cells